AERIAL WORK PLATFORMS AWP[™] Super Series[™]

Features Easily configured to meet your needs

PLATFORM OPTIONS

- Sliding mid-rail standard platform
- Gated standard platform
- Gated ultra narrow platform
- Gated narrow platform
- Standard fiberglass platform
- Narrow fiberglass platform

POWER OPTIONS

- AC power 85V / 50-60 Hz
- AC power 110V / 50-60 Hz
- AC power 220V / 50-60 Hz
- DC 12V with 110V / 230V / 50-60 Hz with worldwide automatic "smart" charging system
- Air motor power 1.5 hp (1.1 kW) (AWP-30 only)

BASE OPTIONS

- Standard base
- Narrow base (AWP-20, -25, -30 only)
- Rough terrain (RT) base (AWP-20, -25, -30 only)

OPTIONS & ACCESSORIES

PRODUCTIVITY

- Super-straddle
- Gated standard platform
- · Gated ultra narrow platform
- Gated narrow platform
- Standard fiberglass platform
- Narrow fiberglass platform
- Narrow base conversion kit (AWP-20, -25, -30 RT only)
- RT conversion kit (AWP-20, -25, -30 Narrow only)
- Tilt-back frame (option on AWP-20, -25, -30 only)
- Operational working light and descent alarm package
- Tool tray
- Fluorescent tube caddy
- Platform locating laser light

POWER

• Air motor power 1.5 hp (1.1 kW) (AWP-30 only)

STANDARD FEATURES

MEASUREMENTS

AWP™-20S

- 26 ft 1 in (8.12 m) working height
- 20 ft 1 in (6.12 m) platform height
- 2 ft 5 in (.74 m) standard base width
- 1 ft 10 in (.56 m) narrow base width
- 2 ft 6 in (.76 m) RT base width
- Up to 350 lb (159 kg) lift capacity

AWP™-25S

- 30 ft 10 in (9.57 m) working height
- 24 ft 10 in (7.57 m) platform height
- 2 ft 5 in (.74 m) standard base width
- 1 ft 10 in (.56 m) narrow base width
- 2 ft 6 in (.76 m) RT base width
- Up to 350 lb (159 kg) lift capacity

AWP™-30S

- 35 ft 6 in (11.02 m) working height
- 29 ft 6 in (9.02 m) platform height
- 2 ft 5 in (.74 m) standard base width
- 1 ft 10 in (.56 m) narrow base width
- 2 ft 6 in (.76 m) RT base width
- Up to 350 lb (159 kg) lift capacity

AWP™-36S

- 42 ft 5 in (13.10 m) working height
- 36 ft 5 in (11.10 m) platform height
- 2 ft 5 in (.74 m) standard base width
- Up to 350 lb (159 kg) lift capacity

AWP™-40S

- 46 ft 4 in (14.29 m) working height
- 40 ft 4 in (12.29 m) platform height
- 2 ft 5 in (.74 m) standard base width
- Up to 300 lb (136 kg) lift capacity



- Auxiliary platform lowering
- Most rigid mast in the industry
- · Rocker base system for maneuverability
- Tilt back frame (standard on AWP-36, -40)
- Easily rolls through standard doorways
- AC power to platform
- Dual activated up/down switch
- Ground fault interrupt (ANSI / CSA only)
- Small outrigger footprints
- Outrigger storage sockets
- Easy loading in pickup trucks
- Tie down attachment points
- Overhead crane attachment points
- Wide forklift pockets
- Rear access forklift pocket
- LED lights confirm proper set-up

POWER

- AC power 85V / 50-60 Hz
- AC power 110V / 50-60 Hz
- AC power 220V / 50-60 Hz
- DC power 110V / 230V / 50-60 Hz with worldwide automatic "smart" charging system







Specifications

MODELS	AWP™-20S		AWP™-25S		AWP™-30S	
MEASUREMENTS	US	Metric	US	Metric	US	Metric
Working height*	26 ft 1 in	8.12 m	30 ft 10 in	9.57 m	35 ft 6 in	11.02 m
Platform height	20 ft 1 in	6.12 m	24 ft 10 in	7.57 m	29 ft 6 in	9.02 m
A Height - stowed (Standard, Narrow)	6 ft 6 in	1.98 m	6 ft 6 in	1.98 m	6 ft 6 in	1.98 m
stowed (RT)	6 ft 7 in	2.01 m	6 ft 7 in	2.01 m	6 ft 7 in	2.01 m
tilted back** (Standard)	5 ft 10 in	1.78 m	6 ft .3 in	1.84 m	6 ft 2.5 in	1.89 m
Culture Contemporation Contemporatio	4 ft 1 in	1.24 m	4 ft 3.5 in	1.31 m	4 ft 5 in	1.35 m
stowed (Narrow)	4 ft 2 in	1.27 m	4 ft 4 in	1.32 m	4 ft 7 in	1.40 m
stowed (RT)	5 ft 3 in	1.60 m	5 ft 3 in	1.60 m	5 ft 3 in	1.60 m
Length - tilted back**	6 ft 11 in	2.11 m	6 ft 11 in	2.11 m	6 ft 11 in	2.11 m
(3) Width (Standard)	2 ft 5 in	.74 m	2 ft 5 in	.74 m	2 ft 5 in	.74 m
Width (Narrow)	1 ft 10 in	.56 m	1 ft 10 in	.56 m	1 ft 10 in	.56 m
Width (RT)	2 ft 6 in	.76 m	2 ft 6 in	.76 m	2 ft 6 in	.76 m
PRODUCTIVITY						
Lift capacity	350 lbs	159 kg	350 lbs	159 kg	350 lbs	159 kg
ANSI/CSA:						
Outrigger footprint (I/w) (Standard)	5 ft 1 in/4 ft 5 in	1.55/1.35 m	5 ft 1 in/4 ft 5 in	1.55/1.35 m	5 ft 9 in/5 ft 1 in	1.75/1.55 m
C Outrigger footprint (I/w) (Narrow/RT)	3 ft 4 in/4 ft	1.63/1.22 m	3 ft 4 in/4 ft	1.63/1.22 m	6 ft/4 ft 10 in	1.83/1.47 m
Corner access*** (Standard)	1 ft 3 in	.38 m	1 ft 2 in	.36 m	1 ft 7 in	.48 m
Corner access*** (Narrow/RT)	1 ft 2 in	.36 m	1 ft 1 in	.33 m	1 ft 7 in	.48 m
Wall access front/side (Standard)	6 in/1 ft 1 in	.15/.33 m	3 in/1 ft 1 in	.08/.33 m	5 in/1 ft 5 in	.13/.43 m
U U Wall access front/side (Narrow/RT)	9 in/1 ft	.23/.30 m	6 in/1 ft	.15/.30 m	7 in/1 ft 5 in	.18/.43 m
CE/AUS/PB Indoor:		1 55/1 05		4 75/4 55	0 # 4 in /F # 0 in	1 00/1 70
Outrigger footprint (I/w) (Standard)	5 ft 1 in/4 ft 5 in	1.55/1.35 m	5 ft 9 in/5 ft 1 in	1.75/1.55 m	6 ft 4 in/5 ft 8 in	1.93/1.73 m
Countrigger footprint (I/w) (Narrow/RT)	5 ft 11 in/4 ft 10 in	1.80/1.47 m	5 ft 11 in/4 ft 10 in	1.80/1.47 m	6 ft 11 in/6 ft 2 in	2.11/1.88 m
Corner access*** (Standard)	1 ft 3 in	.38 m	1 ft 7 in	.48 m	1 ft 10 in	.56 m .70 m
Corner access*** (Narrow/RT)	1 ft 9 in 6 in/1 ft 1 in	.53 m .15/.33 m	1 ft 8 in 7 in/1 ft 5 in	.51 m .18/.43 m	2 ft 3.5 in 8 in/1 ft 9 in	.20/.53 m
Wall access front/side (Standard) UWall access front/side (Narrow/RT)	1 ft/1 ft 5 in	.15/.33 m	10 in/1 ft 5 in	.18/.43 m	9 in/1 ft 8 in	.20/.53 m .23/.51 m
CE/AUS/PB Outdoor:		.30/.43 111		.23/.43 111	911/1110111	.23/.31 11
Outrigger footprint (I/w) (Standard)	8 ft 1 in/7 ft 5 in	2.46/2.26 m	9 ft 9 in/9 ft 2 in	2.97/2.79 m	9 ft 9 in/9 ft 2 in	2.97/2.79 m
G (C) Outrigger footprint (I/w) (Standard)	9 ft 4 in/9 ft 4 in	2.84/2.84 m	9 ft 4 in/9 ft 4 in	2.84/2.84 m	10 ft 10 in/11 ft 4 in	3.30/3.45 m
Corner access*** (Standard)	1 ft 7 in	.48 m	2 ft 6 in	.76 m	2 ft 3 in	.69 m
() Corner access*** (Narrow/RT)	4 ft 6 in	1.37 m	4 ft 4 in	1.32 m	5 ft 1 in	1.55 m
Wall access front/side (Standard)	1 ft 7 in/2 ft 8 in	.48/.81 m	2 ft 5 in/3 ft 6 in	.74/1.07 m	2 ft 3 in/3 ft 6 in	.69/1.07 m
Wall access front/side (Narrow/RT)	2 ft 8 in/3 ft 8 in	.81/1.12m	2 ft 5 in/3 ft 8 in	.74/1.12 m	2 ft 11 in/4 ft 7 in	.89/1.40 m
Platform Dimensions: (I/w/h)						
Standard	27/26/44.75 in	.69/.66/1.14 m	27/26/44.75 in	.69/.66/1.14 m	27/26/44.75 in	.69/.66/1.14 m
Gated standard	27/26/44.75 in	.69/.66/1.14 m	27/26/44.75 in	.69/.66/1.14 m	27/26/44.75 in	.69/.66/1.14 m
Gated ultra narrow	22/18/44.75 in	.56/.46/1.14 m	22/18/44.75 in	.56/.46/1.14 m	22/18/44.75 in	.56/.46/1.14 m
Gated narrow	26/20/44.75 in	.66/.51/1.14 m	26/20/44.75 in	.66/.51/1.14 m	26/20/44.75 in	.66/.51/1.14 m
Standard fiberglass	29/26.5/43.5 in	.74/.67/1.10 m	29/26.5/43.5 in	.74/.67/1.10 m	29/26.5/43.5 in	.74/.67/1.10 m
1 J Narrow fiberglass	26/22/43.5 in	.66/.56/1.10 m	26/22/43.5 in	.66/.56/1.10 m	26/22/43.5 in	.66/.56/1.10 m
POWER						
Power source - AC or DC models	12V DC / 110/50-60	Hz or 220/50-60 Hz AC	12V DC / 110/50-60	Hz or 220/50-60 Hz AC	12V DC / 110/50-60 H	lz or 220/50-60 Hz A
WEIGHT						
AC models (Standard)	677 lbs	307 kg	727 lbs	330 kg	777 lbs	352 kg
AC models (Narrow/RT)	660 lbs	299 kg	694 lbs	315 kg	729 lbs	331 kg
DC models (Narrow/RT) DC models (Standard)	766 lbs	299 kg 347 kg	817 lbs	-	729 lbs 867 lbs	
DC models (Standard) DC models (Narrow/RT)	766 lbs	347 kg 340 kg	780 lbs	371 kg 354 kg	867 IDS 818 lbs	393 kg 371 kg
	143 103	J-TU KY	100 102	JJH NY	6010105	JING

STANDARDS COMPLIANCE

ANSI A92.3, CSA B354.1, CE Compliance, AS 1418.10, PB-10-611-03

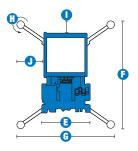


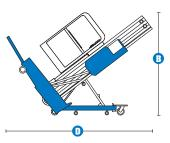
AERIAL WORK PLATFORMS AWP[™] Super Series[™]

Specifications

MODELS	AWP™	AWP™-36S		AWP™-40S		
MEASUREMENTS	US	Metric	US	Metric		
Vorking height*	42 ft 5 in	13.10 m	46 ft 4 in	14.29 m		
Platform height	36 ft 5 in	11.10 m	40 ft 4 in	12.29 m		
Height - stowed (Standard, Narrow)	9 ft 1.5 in	2.78 m	9 ft 1.5 in	2.78 m		
stowed (RT) tilted back** (Standard)	6 ft 3.5 in	1.92 m	6 ft 6 in	 1.98 m		
B tilted back** (Standard) C Length - stowed (Standard)	4 ft 7 in	1.92 m 1.40 m	4 ft 8 in	1.98 m		
stowed (Narrow)	4 it 7 ill		4 IC 0 III			
stowed (RT)						
DLength - tilted back**	9 ft 9 in	2.97 m	9 ft 9 in	2.97 m		
BWidth (Standard)	2 ft 5 in	.73 m	2 ft 5 in	.73 m		
Width (Narrow) Width (RT)						
PRODUCTIVITY						
ift capacity NSI/CSA:	350 lbs	159 kg	300 lbs	136 kg		
Outrigger footprint (I/w) (Standard)	6 ft 11 in/6 ft 3 in	2.1/1.9 m	7 ft 5 in/6 ft 9 in	2.26/2.06 m		
Outrigger footprint (I/w) (Narrow/RT)						
Corner access*** (Standard)	2 ft 5 in	.74 m	2 ft 7 in	.79 m		
Corner access*** (Narrow/RT) Wall access front/side (Standard)			1 # 0 in/0 # 4 in			
Wall access front/side (Standard)	1 ft 2 in/2 ft 1 in	.36/.64 m	1 ft 3 in/2 ft 4 in	.38/.71 m		
E/AUS/PB Indoor:						
C Outrigger footprint (I/w) (Standard)	6 ft 11 in/6 ft 3 in	2.12/1.91 m	7 ft 5 in /6 ft 9 in	2.26/2.06 m		
Outrigger footprint (I/w) (Narrow/RT)						
Corner access*** (Standard)	2 ft 5 in	.74 m	2 ft 7 in	.79 m		
Corner access*** (Narrow/RT) UWall access front/side (Standard)	 1 ft 2 in/2 ft 1 in		 1 ft 3 in/2 ft 4 in			
Wall access front/side (Standard) Wall access front/side (Narrow/RT)			1 It 3 III/2 It 4 III	.30/.71 11		
E/AUS/PB Outdoor:						
🕞 🕒 Outrigger footprint (I/w) (Standard)	11 ft 7 in/10 ft 11 in	3.53/3.33 m	12 ft 9 in/12 ft 1 in	3.89/3.68 m		
Outrigger footprint (I/w) (Narrow/RT)						
Corner access*** (Standard)	3 ft 4 in	1.02 m	3 ft 8 in	1.12 m		
Corner access*** (Narrow/RT) U Wall access front/side (Standard)	3 ft 4 in/4 ft 4 in	1.02/1.32 m	 3 ft 8 in/5 ft	 1.12/1.52 m		
Wall access front/side (Standard)	<u> </u>		<u> </u>			
latform Dimensions: (I/w/h)						
Standard	27/26/44.75 in	.69/.66/1.14 m	27/26/44.75 in	.69/.66/1.14 m		
Gated standard	27/26/44.75 in	.69/.66/1.14 m	27/26/44.75 in	.69/.66/1.14 m		
Gated ultra narrow Gated narrow	22/18/44.75 in 26/20/44.75 in	.56/.46/1.14 m .66/.51/1.14 m	22/18/44.75 in 26/20/44.75 in	.56/.46/1.14 m .66/.51/1.14 m		
Standard fiberglass	29/26.5/43.5 in	.74/.67/1.10 m	29/26.5/43.5 in	.74/.67/1.10 m		
Narrow fiberglass	26/22/43.5 in	.66/.56/1.10 m	26/22/43.5 in	.66/.56/1.10 m		
POWER						
ower source - AC or DC models	12V DC / 110/50-60	Hz or 220/50-60 Hz AC	12V DC / 110/50-60	Hz or 220/50-60 Hz A0		
	120 007 110/00 00		124 867 110/00 00			
WEIGHT	1.017.lk-	461 kg	1.040 lk-	470 km		
AC models (Standard) AC models (Narrow)	1,017 lbs	461 kg	1,040 lbs	472 kg		
C models (Narrow)						
OC models (Standard)	1,107 lbs	502 kg	1,130 lbs	513 kg		
OC models (Narrow)	·					
OC models (RT)						
STANDARDS COMPLIANCE	ANSI A92.3, CSA B35	4.1, CE Compliance, AS 1	418.10, PB-10-611-03			







* The metric equivalent of working height
adds 2 m to platform height. U.S. adds 6 ft
to platform height

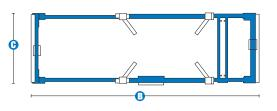
to platform height.
** Tilt back height with standard platform. For tilt back height with other platforms, please contact your sales representative.
*** Corner of platform top rail to corner of wall with ability to rotate leveling jack handle.

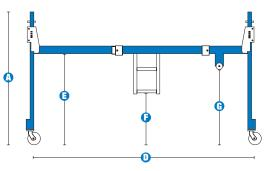
www.genieindustries.com



AERIAL WORK PLATFORMS AWP[™] Super Series[™]

Specifications





SUPER STRADDLE MODELS	AWP™-20S		AWP™-25S		AWP™-30S	
MEASUREMENTS	US	Metric	US	Metric	US	Metric
() Height	5 ft 10 in	1.78 m	5 ft 10 in	1.78 m	5 ft 10 in	1.78 m
BLength (adjustable)	9 ft 1 in – 10 ft 8 in	2.77 – 3.25 m	9 ft 1 in – 10 ft 8 in	2.77 – 3.25 m	9 ft 1 in – 10 ft 8 in	2.77 – 3.25 m
() Width	3 ft 2 in	.97 m	3 ft 2 in	.97 m	3 ft 2 in	.97 m
Width with required outriggers						
ANSI	5 ft 8.25 in	1.73 m	5 ft 8.25 in	1.73 m	6 ft 8.25 in	2.03 m
CSA	6 ft 8.25 in	2.03 m	8 ft 4.25 in	2.55 m	10 ft .25 in	3.05 m
CE Indoor (Standard)	5 ft 8.25 in	1.73 m	6 ft 8.25 in	2.03 m	7 ft 5.25 in	2.26 m
CE Indoor (Narrow/RT)	6 ft 8.25 in	2.03 m	6 ft 8.25 in	2.03 m	8 ft 4.25 in	2.55 m
CE Outdoor (Standard)	10 ft .25 in	3.05 m	12 ft 4.25 in	3.76 m	12 ft 4.25 in	3.76 m
CE Outdoor (Narrow/RT)	12 ft 4.25 in	3.76 m	12 ft 4.25 in	3.76 m	14 ft 10.25 in	4.53 m
Wheelbase (adjustable)	8 ft 8 in – 10 ft 8 in	2.64 - 3.25 m	8 ft 8 in – 10 ft 8 in	2.64 - 3.25 m	8 ft 8 in – 10 ft 8 in	2.64 - 3.25 m
Straddle clearance	4 ft	1.22 m	4 ft	1.22 m	4 ft	1.22 m
🕞 Height to ladder	2 ft 3 in	.69 m	2 ft 3 in	.69 m	2 ft 3 in	.69 m
🕒 Height to fixed wheel	3 ft 4 in	1.02 m	3 ft 4 in	1.02 m	3 ft 4 in	1.02 m
Storage dimensions (I/w/d)	80/37/24 in	2.03/0.94/0.61 m	80/37/24 in	2.03/0.94/0.61 m	80/37/24 in	2.03/0.94/0.61 m
WEIGHT						
	576 lbs	261 kg	576 lbs	261 kg	576 lbs	261 kg

SUPER STRADDLE MODELS	AWP™	-36S	AWP™-40S		
MEASUREMENTS	US	Metric	US	Metric	
(A) Height	5 ft 10 in	1.78 m	5 ft 10 in	1.78 m	
BLength (adjustable)	9 ft 1 in – 10 ft 8 in	2.77 – 3.25 m	9 ft 1 in – 10 ft 8 in	2.77 – 3.25 m	
C Width	3 ft 2 in	.97 m	3 ft 2 in	.97 m	
Width with required outriggers					
ANSI	8 ft 4.25 in	2.55 m	9 ft .25 in	2.75 m	
CSA	12 ft 4.25 in	3.76 m	12 ft 4.25 in	3.76 m	
CE Indoor (Standard)	8 ft 4.25 in	2.55 m	9 ft .25 in	2.75 m	
CE Indoor (Narrow/RT)					
CE Outdoor (Standard)	14 ft 10.25 in	4.53 m	16 ft 6.25 in	5.03 m	
CE Outdoor (Narrow/RT)					
UWheelbase (adjustable)	8 ft 8 in – 10 ft 8 in	2.64 - 3.25 m	8 ft 8 in – 10 ft 8 in	2.64 - 3.25 m	
Straddle clearance	4 ft	1.22 m	4 ft	1.22 m	
Height to ladder	2 ft 3 in	.69 m	2 ft 3 in	.69 m	
Height to fixed wheel	3 ft 4 in	1.02 m	3 ft 4 in	1.02 m	
Storage dimensions (I/w/d)	80/37/24 in	2.03/0.94/0.61 m	80/37/24 in	2.03/0.94/0.61 m	

576 lbs

Genie United States

18340 NE 76th Street P.O. Box 97030 Redmond, Washington 98073-9730

Telephone **(425) 881-1800** Toll Free in USA/Canada **800-536-1800** Fax (425) 883-3475

Genie Europe

261 kg

The Maltings Wharf Road Grantham NG31 6BH U.K. Telephone +44 (0)1476 584

Telephone **+44 (0)1476 584333** Fax +44 (0)1476 584334

Email: infoeurope@genieind.com

For further information, please contact your local distributor or the Genie Industries sales office listed. Product specifications are subject to change without notice or obligation. The photographs and drawings in this brochure are for illustrative purposes only. Refer to the appropriate Operator's Manual for instructions on the proper use of this equipment. Failure to follow the appropriate Operator's Manual when using our equipment or to otherwise act irresponsibly may result in serious injury or death. Prices and specifications subject to change without notice. The only warranty applicable is the standard written warranty applicable to the particular product and sale. Genie makes no other warranty, expressed or implied. Products and services listed may be trademarks, service marks or trade-names of TEREX Comparity. advir its subsidiaries in the USA and other countries and all rights are reserved. Copyright © 2006 Genie Industries, Inc. "Genie" is a Registered Trademark of Genie Industries, Inc. in the USA and many other countries. Genie is a TEREX Company.

576 lbs

261 kg

Distributed By: